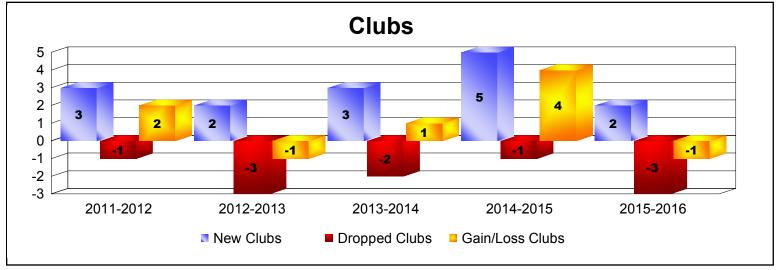
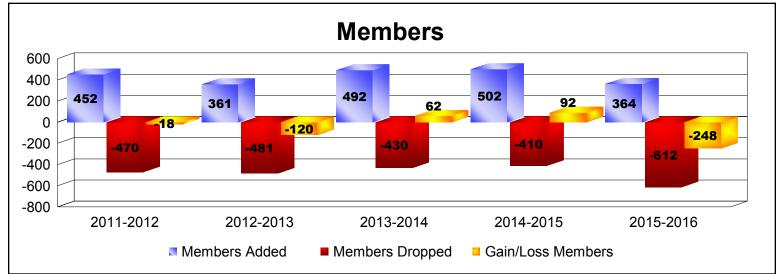
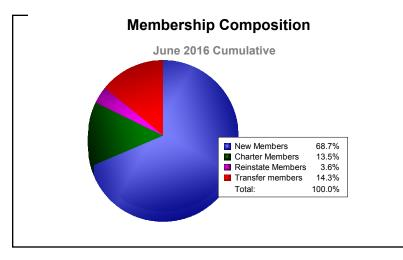
District 108 L

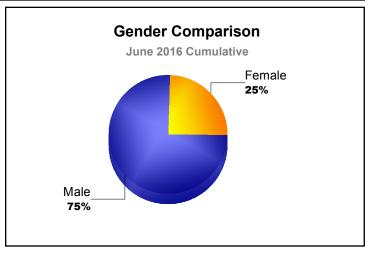
As of June 2016 Cumulative

Year	New Clubs	Dropped Clubs	Gain/ Loss Clubs	New Members	Charter Members	Reinstate Members	Transfer Members	Total Member Added	Total Members Dropped	Gain/ Loss Members
2011-2012	3	-1	2	331	70	34	17	452	-470	-18
2012-2013	2	-3	-1	245	64	20	32	361	-481	-120
2013-2014	3	-2	1	356	81	12	43	492	-430	62
2014-2015	5	-1	4	338	122	18	24	502	-410	92
2015-2016	2	-3	-1	250	49	13	52	364	-612	-248
Average	3	-2	1	304	77	19	34	434	-481	-46









MBR0065 Page 1 of 1 9/15/2016 10:42:38AM